

**April 19-21, 2024** 

California State University, Sacramento
Sacramento, CA

Registration Deadline: Wednesday, March 20, 2024





# \* Welcome

Congratulations, you have been selected to represent your county at the NHD-CA State Finals Competition! We encourage you to use the time prior to the state contest to fine-tune your entry. Remarks from your county contest judges are valuable resources as you prepare your entry for the state finals.

Dates: April 19-21, 2024 **Location: CSU Sacramento** 

> 6000 Jed Smith Drive Sacramento, CA 95819



# **Table of Contents**

Competition Schedule3
Key Dates4
Registration Instructions6
Getting to NHD-CA8
Check-in at NHD-CA9
Lodging Information10
Civic Summit Information11
Entry Information12
Documentary12
Exhibit13
Elementary Poster14
Elementary Podcasts15
Podcasts16
Performance17
Websites & Historical paper18
Final Round Judging Procedures19
Frequently Asked Ouestions21





# **★** Competition Schedule ■

Thursday, April 18		
6:00 PM - 9:00 PM	Student/Teacher Check-In	Redwood Room
Friday, April 19		
7:30 AM – 9:00 PM	Student/Teacher Check-In	Redwood Room
7:30 AM - 8:45 AM	Junior Exhibit Set-up	Ballroom
9:00 AM - 5:30 PM	Junior Division Preliminary Judging & Interviews	
1:00 PM - 2:00 PM	Public Viewing: Exhibits	Ballroom
	Project Showcase	
5:45 PM – 7:00 PM	Public Viewing: Exhibits Senior Division Exhibit and Poster Set-up. Exhibit Removal: Junior Non-Finalist Entries Only	Ballroom
6:00 PM	Finalists Announced: Junior Division	Online
7:00 PM – 9:30 PM	<b>Junior Finals Judging -</b> <i>Performance, Documentary,</i> and Podcast.*	Check Finalist Schedule
	Senior Division Exhibit and Poster Set-up.	
Saturday, April 20		
7:30 AM – 4:00 PM	Student/Teacher Check-In	Redwood Room
7:30 AM – 8:45 AM	Exhibit and Poster Set-up	Ballroom
9:00 AM - 2:00 PM	Elementary Division Judging & Interviews	
9:00 AM – 5:00 PM	Senior Division Preliminary Judging & Interviews	
1:00 PM – 2:00 PM	Public Viewing: Exhibits and Posters; Senior Set-up Project Showcase	Ballroom
3:00 PM - 3:45 PM	Awards Ceremony: Elementary Poster & Podcast	Ballroom/Amphitheatre
3:30 PM - 6:30 PM	Civic Summit	Cottonwood
3:45 PM - 4:00 PM	Poster removal	
6:00 PM - 7:00 PM	Public Viewing of Exhibits	
6:30 PM	Finalists Announced: Senior Division	Online
7:30 PM - 10:00 PM	Removal of all <i>non-finalist</i> exhibits and all posters.	
	<b>Senior Finals Judging -</b> <i>Performance, Documentary, and Podcast.</i> *	Check Finalist Schedule
9:30 PM - 10:00 PM	Removal of finalist exhibits. ALL EXHIBITS MUST BE REMOVED BY 10:00 PM	
Sunday April 24		
<b>Sunday, April 21</b> 9:30 AM – 11:30 AM	Awards Ceremony: Junior & Senior Divisions Doors open at 9:00 AM	Ballroom

All times & locations subject to change.

<sup>\*</sup> Performance students must be present for finals judging. Documentary/Podcast finalists who uploaded do not have to be present.





<b>March 5, 2024</b> Tuesday	NHD-CA Regular Registration Opens Student Fee \$105 per student Teacher Fee \$30 per teacher attending
March 20, 2024 Wednesday (by 11:59 PM)	NHD-CA Regular Registration Closes Student Fee \$105 per student Teacher Fee \$30.00 per teacher attending To avoid a late fee, students must complete all steps of registration and must do one of the following in the NHD-CA online registration system:  Make a Credit Card payment. OR Enter the name of the agency paying for you.  Mail Checks or PO's to: Sacramento COE NHD-CA P.O. Box 269003 Sacramento, CA 95826-9003  Note: Checks and Agency Payment Forms must be received by April 17, 2024
March 20-24, 2024	NHD-CA Late Registration  During this period students may register for NHD-CA. However, the Late Registration fee is \$130.00.
<b>March 24, 2024</b> Sunday (11:59 pm)	NHD-CA Late Registration Closes  NO registration will be accepted after this date.
<b>March 26, 2024</b> Tuesday (9:00 pm)	Last Day for Registration Fee Refunds (see page 7) Agency Payment Forms due.



	Other Submission Deadlines will receive an email with instruce WRITTEN MATERIALS DUE  Upload on 4/17  Upload on 4/17	PROJECT DUE  Submit link by 4/17 or bring Doc. with you. See page 12.  Submit link by 4/17 or bring
Documentary	Upload on 4/17	Submit link by 4/17 or bring Doc. with you. See page 12. Submit link by 4/17 or bring
•	·	Doc. with you. See page 12.  Submit link by 4/17 or bring
Podcast	Upload on 4/17	,
		Pod. with you. See page 16.
Podcast - Elem.	Upload on 4/17	Submit link by 4/17 or bring Pod. with you. See page 15.
Exhibit	Upload on 4/17	At Contest
Performance	Upload on 4/17	At Contest
Poster	Upload on 4/17	At Contest
I	•	
E	Performance Poster  Civi See  Stud	Exhibit Upload on 4/17 Performance Upload on 4/17

Wednesday	See page 11
<b>April 11, 2024</b> Thursday	Student Interview Schedule Posted  Check the NHD-CA website at <a href="http://www.nhdca.org/statecontest">http://www.nhdca.org/statecontest</a> . The schedule will include entry #, and interview room, date, & time.
<b>April 18, 2024</b> Thursday 6:00 -9:00 pm	<b>Early Check-In and Junior Exhibit Set-up</b> Students may also set up Exhibits and Posters on Saturday morning. See schedule.
April 19-21, 2024	NHD-CA State Finals CSU Sacramento See schedule on page 3 for contest details.
<b>May 14, 2024</b> Tuesday	NHD National Competition Registration Deadline For California champions.
June 9-13, 2024	NHD National Contest, College Park, Maryland





# \* Registration Instructions



# Regular Registration Opens March 3rd and continues until Wednesday, March 20th.

#### NHD-CA Registration takes place online.

## Through this registration system you will:

- Provide registration information about you and your entry.
- Provide essential contact and medical information.
- Submit payment \$105/per student for all applicable fees if paying for yourself or let us know who is paying for you.

## Who Must Register:

- All students associated with an entry, whether or not they are attending
- All teachers whether or not they are attending. There is a \$30.00 teacher fee for teachers attending the contest.
- A parent/guardian must assist students with their registration and will be required to enter contact and release information when the student registers.

## **Note For Groups**

All members of a group must register and pay, but it is not required for all members to be present at the competition.

#### **BEFORE YOU BEGIN:**

- 1. Carefully read the instructions below and make sure you have all required information ready.
- 2. Go to the NHD-CA Contest page to begin: https://www.nhdca.org/statecontest

#### **Student Registration Information:**

- A parent/guardian must complete parts of the registration.
- Before you begin, you will need to know:
  - Name of the school, district, county your school resides in
  - Your History Day teacher's name
  - Medical insurance provider name, policy number, family doctor's name
  - Group members' names if it is a group entry
  - Website entries will need to know your:
    - Website URL, username and password/access code

# Designated **Responsible Adult**

Each participating student must have a designated adult (chaperone) in attendance with them at the contest. You must list the name of your chaperone when you register.

For assistance with registration or other questions contact:

nhdca@scoe.net





# **Noteworthy Items:**

#### **Individual Entries**

■ If you are entering an individual project, you must attend the contest.

### **Group Entries**

- At least one person from your group must attend the contest, however, ALL members of a group entry must register and pay.
- Each person in a group entry must register individually.
- Be sure the other members of your group are listed under your entry in your registration profile.

#### **Contact Email Address**

School email address <u>not</u> recommended.

Each student must supply a working email address so that you can receive important information.

## **Parent/Guardian Information**

Each student will need at least one parent/guardian listed in his/her registration, **even if the parent is not attending the contest**. An additional parent/guardian with contact information can also be listed.

#### **Medical Information**

Every student registering for the NHD-CA competition must complete this information.

## Nominating your Entry for Special Prize(s)

At the NHD-CA contest, a number of organizations and or individuals sponsor prizes which are awarded to the entry that best exemplifies the specific prize criteria. Special prizes are topic specific. Access the Special Awards nomination link on the <a href="NHD-CA Contest Page">NOTE</a>: Groups should designate one person to nominate their project.

# **Refund Policy**

If a participant is unable to attend the NHD-CA contest for any reason, the following Refund Policy will apply:

**Registration Fee:** If a cancellation request is received prior to or on March 24<sup>th</sup>, a full refund will be issued. After March 26<sup>th</sup>, no refunds will be issued. NOTE: For group projects, refunds are only processed if the entry is withdrawing from the competition. See "Note for Groups" on the previous page.

#### **Cancellation/Refund Requests**

Please e-mail a request for a cancellation/refund to <a href="mailto:nhdca@scoe.net">nhdca@scoe.net</a>. Please include:

- Subject Line: "NHD-CA Cancellation Request"
- Address
- Telephone Number
- Student participant name
- List of charges that were paid
- How payment was made credit card, etc.





# Getting to NHD-CA

California State University, Sacramento is located just west of downtown Sacramento 6000 Jed Smith Drive, Sacramento, CA 95819

# 

Sacramento International Airport (SMF) is located approximately 18 miles North of Sac State. Many of the major airlines provide services to SMF, including:

Termir	าลI A

American	(800) 433-7300	www.aa.com
Delta	(800) 221-1212	www.delta.com
JetBlue	(800) 538-2583	www.jetblue.com
United	(800) 241-6522	www.united.com

#### **Terminal B**

Alaska	(800) 426-0333	www.alaskaair.com
Southwest	(800) 435-9792	www.iflyswa.com

# Ground Transportation

## **Parking & Transportation**

The airport website has information about parking, taxies, rental cars, and other public transportation. The web address is: <a href="http://sacramento.aero/smf/">http://sacramento.aero/smf/</a> to and from/parking/

#### **Rental Cars**

All rental car companies can be found at the Rental Car Terminal. A Rental Car Terminal Shuttle is available. Alamo, Avis, Budget, Enterprise, Dollar, Hertz and National can all be found at the Rental Car Terminal. To get rates and book go to: www.sacra-

#### mentoairportcarrental.com

#### **Uber & Lyft**

Uber and Lyft are available at the Sacramento Airport. Terminal A pickup is located at the West curb at the northwest corner of the terminal. Terminal B pickup is located at the West commercial curb, north of the short-term parking lot. For more information go to: https://sacramento.aero/smf/to-and-from/ app-based-ride-share

# Driving Directions

Sac State is off of Highway 50

6000 Jed Smith Drive, Sacramento, CA 95819

- Take the Hornet Drive exit if going Westbound on HWY 50.
- Take Howe Avenue exit if driving Eastbound on HWY 50.



# **Parking Instructions**

Instructions and locations will be emailed to you. NHD-CA participants may park for free on campus in designated areas.

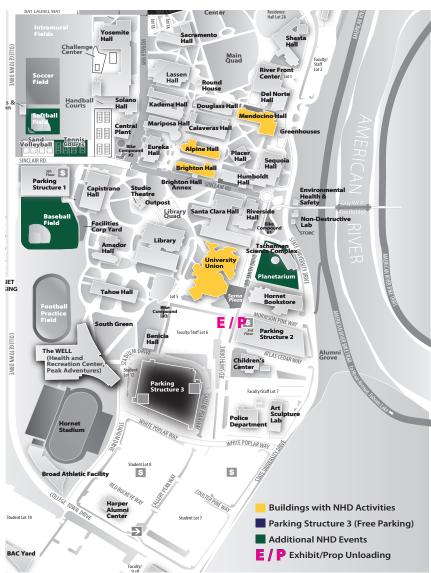
Parking is enforced 24 hours a day. All other lots are available with paid permits. Permits may be purchased through marked machines.

# **Exhibit & Performance Prop Drop Off**

You may drop off Exhibits, Performance props, and other large items closer to the Union.

**Drop Off Instructions:** From State University Drive, turn onto Atlas Car Way (between Parking Structure 2 and the Children's Center). You can drop items off at the intersection of Atlas Car Way and Jed Smith Drive. Once you have dropped items off, you must park in a designated parking spot.

# **Front of Campus**



Highway 50



# Check-In at NHD-CA

When you arrive at the University, follow the signs to the check-in area located on the 1st Floor of the University Union. Each student will need to check-in to receive their name badge, event program, t-shirt, and other contest materials.

- Performance, Exhibit & Poster participants: Please check-in first and then unload your props, exhibits and displays.
- **Teacher Check-in:** Registered & paid teachers must check-in to receive their name badge, t-shirt & program.





# **Lodging Information**

# **Hotels**

NHD-CA has arranged for discounted rates at local hotels.

For a list of hotels go to: https://www.nhdca.org/statecontest and select the "Housing Information" button.



# **Code of Conduct**

Students, parents, and teachers are expected to conduct themselves, both in person and online, in a manner that brings credit to themselves, their schools, and the counties they represent. Chaperones are responsible for the behavior of the students in their charge.

## **Rules and Policies for NHD-CA Participants**

National History Day-California is concerned not only for the safety and well-being of students, but also for upholding the wishes of parents, teachers, school principals, the university, and the many supporters who have vested interest in the students' participation. To ensure that your stay is pleasant and troublefree, you must observe the following rules:

- You may not physically harm, threaten to harm, harass or bully any person, including provoking and or engaging in physical fights or malicious and harmful behavior.
- Alcoholic beverages or other drugs are prohibited except those prescribed by a doctor.
- Participants must adhere to all COVID requirements set by competition managers.
- Possession of any weapons, firecrackers, or other flammable materials is prohibited.
- You may not tamper with the fire system or fire safety equipment.
- You may not vandalize or damage the competition facilities, other entries, or hotels.
- Entries that are not appropriate for all ages will be judged but not in a public setting.
- All cars must be parked in approved parking areas. No cars are to be parked in walkways or any driveways that will restrict access in or out of parking lots or fire lanes.





Any senior division student who attends a county History Day contest is eligible to participate. Even if you are not competing in the state contest, you are still eligible to participate in the Civic Summit.

Date: Saturday, April 20, 2024

**Location:** Union, Cottonwood Room

Time: 3:30 - 6:30 PM

Use your National History Day research to help meet some of the requirements for the California State Seal of Civic Engagement (SSCE). The Civic Summit at History Day California provides students, grades 9 - 12, an opportunity to engage in civil discourse with other students on their topic in a conversation moderated by a community activist, lawmaker, or expert in the topic.

#### **The Civic Summit Provides:**

- certification of participation, inquiry, and reflection
- an opportunity to participate in civil discourse
- recognition for participants

## **Participants Will:**

- Learn from Antonio White, author of Close With Your Open, how to engage others in their cause
- Craft a civic activity action plan that outlines how they'll make a difference
- Create a marketing plan that gets their community involved in their cause

#### **Civic Summit Requirements**

- Attend a county History Day contest
- Register by April 3, 2024
- No fee to participate
- Your Annotated Bibliography

## The registration form requires a response to these questions:

- A description of your real-world problem
  - Based on your historical research, what real-world problem would you like to address?
- Multiple Perspectives (100 word min/200 word max)
  - How do multiple perspectives shape the real-world problem? What are the different perspectives? Who are potential stakeholders?
- Significance (100 word min/200 word max)
  - How did your research demonstrate the long term impacts of the real-world problem?
- Why Civic Engagement (100 word min/200 word max)
  - How do you see your real-world problem being impacted by systems of power and governments?

For more information on the Civic Summit go to: <a href="https://www.nhdca.org/civic-summit">https://www.nhdca.org/civic-summit</a>





# **Entry Information – Documentary**

**Location: See Interview Schedule** 

**Upon Arrival:** Student check-in is on the first floor of the Student Union in the Redwood Room.

**Prior to the Contest:** You MUST <u>upload a pdf</u> of your title page, process paper, and annotated bibliography by April 17th. You will receive an email with instructions on how to upload the PDF.

# Options for playing your Documentary At NHD-CA:

- Submit a Web-Based Sharable Link: Students can upload their Documentary to a private channel on a web-based service, like You Tube, or save it to a Cloud-based storage service like Google Drive and provide this link by April 17th.
  - Link share settings must be set to "Viewable by anyone with the link".
  - You will receive an email with instructions on how to provide your project link to NHD-CA.
- Bring Your Own Device: Bring a laptop or tablet and play your Documentary directly from the device.
  - An audio and projection system with an HDMI port will be available. Students are responsible for any additional adapters they may need to connect their own device.
- MP4 USB Flash Drive: From your Documentary software, save or export your project as a .MP4
   File. This file type is playable on a wide variety of computers.

**Available Equipment:** Each room will be equipped with the following:

- Audio and projection system with HDMI port adapters.
- Computer with USB port and wireless internet connection.

Testing Your Equipment or Uploaded Link:

You may test your equipment or link in your scheduled interview room between 8:00 - 9:00 AM before

interviews begin. It is the STUDENT'S RESPONSIBILITY to make sure that they have a presentation format that works with the available equipment (or their own equipment) and are ready at their scheduled juding time.

**Set-Up:** Documentary students should use their five-minute set-up time to make sure that all equipment is in working order and that sound levels are correct.

**Public Viewing of Documentaries:** Both First- and Final-Round Documentary judging rooms are open to the public. Audience members should silence cell phones and only enter or exit a room between presentations.

**Final-Round Judging**: After the First-Round of judging is complete, judges will select their top three entries to move on to Final-Rounds of competition.

If selected for the Final-Round:

- Students who uploaded their Documentary prior to the contest do not need to be present.
- Students who did not upload, will either need to be present or arrange for a teacher or trusted friend to play the Documentary in the final round.
- Remember, if your Documentary advances from final room 2 or 3 to room 1, the room 1 judges will need access to the Documentary if you did not upload it. (See Final Round Judging Page 19)

- ☐ Your Documentary if you did not Upload it by April 17th.
- ☐ A backup of your Documentary in another format (flash drive, etc.).
- $\square$  Technology, if you did not upload
  - ☐ If bringing your own device, you will need to provide the device and any necessary adapters.



# **Entry Information – Exhibit**

## **Location: Ballroom, Student Union**

- Your Title Page should include the number of student-composed words on your Exhibit and the number of words in your process paper.
- Credits Required for all Visual Sources: Credits are required for all visual sources on Exhibits.
   Exhibit instructions are on page 31 of Rule book.

**Prior to the Contest:** You MUST <u>upload a pdf</u> of your title page, process paper, and annotated bibliography by April 17th. You will receive an email with instructions on how to upload the PDF.

**Exhibit Shipping:** You can ship items to the NHD-CA contest that cannot travel with you. Items must arrive at NHD-CA between April 8th and April 12th. For more information go to: <a href="https://form.jotform.com/230845706584059">https://form.jotform.com/230845706584059</a>

**What to Bring:** In addition to your Exhibit, and any special tools or materials you need for set-up, you must bring **four copies of your process paper and annotated bibliography**.

**Upon Arrival:** Student check-in is on the first floor of the Student Union in the Redwood Room.

**Exhibit Drop Off:** Exhibits can be dropped off in front of the union. See page 9 for instructions & Location.

**Set-Up:** Students may have assistance to carry and lift Exhibits, but **students are required to do all set-up.** 

**Three-Dimensional Exhibits:** Space for three-dimensional (walk-around) Exhibits will be provided for a limited number of exhibits.

**Electricity:** All exhibits will have access to electricity.

**Public Viewing of Exhibits:** To help ensure the Exhibit Hall is a place for fair judging, access to Exhibit areas will be limited at several points during the day. Public viewing times are listed below:

 $1:00\ pm-2:00\ pm$  on Friday and Saturday

5:45 pm – 7:00 pm on Friday

6:00 pm—7:00 pm on Saturday

**Interviews:** Student interviews with the judges are required. Interviews are not open to the public.

**Final-Round Judging**: After the First-Round of judging is complete, judges will select their top three entries to move on to Final-Rounds of competition. Exhibit students are NOT present during final round judging.

#### **Exhibit Removal**

Under NO CIRCUMSTANCES will students who made finals be allowed to remove their Exhibits before the end of final judging.

## Removal can take place:

7:00 –10:00 PM Friday — Jr. non-finalist exhibits only 10:00 –10:30 PM Friday — Jr. finalist exhibits 7:30 –10:00 PM Saturday — Sr. non-finalist exhibits 9:30 – 10:30 PM Saturday — Sr. Finalist Exhibits

- Students may also remove their exhibits during set up times.
- Once Senior Final-Round judging is complete, Exhibits MUST be removed by 10:00 PM so we can set up for the Awards Ceremony.
- If you need to leave the contest before Final-Round judging is done, make arrangements with your school or other students to pick up your Exhibit.
   National History Day-CA will not be responsible for any Exhibits that are left behind and they will be disposed of by staff.

Be Sure to Bring
Your Exhibit
Four copies of your title page, process
paper, and bibliography
□ stapled (no other covers or bindings)
□ printed before coming to state
Any supplies you need



# **Entry Information – Posters**

# **Elementary Division**

#### **Location: Ballroom, Student Union**

- Your title page should include the number of student-composed words on your Poster and the number of words in your process paper.
- Credits Required for all Visual Sources: Credits are required for all visual sources on Posters.
  See Poster Rule on the NHD-CA website.

**Prior to the Contest:** You MUST <u>upload a pdf</u> of your title page, process paper, and annotated bibliography by April 17th. You will receive an email with instructions on how to upload the PDF.

## What to Bring:

- Your physical Poster & <u>4 copies</u> of your process paper and annotated bibliography.
- When you have finished setting up, leave four copies at your Poster and mark one "DISPLAY COPY". You may also want to bring an additional copy for your own reference.

**Upon Arrival:** Student check-in is on the first floor of the Student Union in the Redwood Room.

**Set-Up:** We will provide a table-top easel stand for your Poster. Students are required to do all set-up.

**Public Viewing of Posters:** Our highest priority is to make sure the Poster/Exhibit hall is a place for fair judging. Access to Poster areas will be limited at several points during the day. Public viewing times will be: 1:00 pm – 2:00pm on Saturday

**Final-Round Judging**: There will be no final round judging for the Poster category. Instead, judges will select a Champion and a Runner-up from each heat. Heats will have 8-10 entries.

#### **Awards**

14

Awards will be presented at the Awards Ceremony scheduled for Saturday afternoon.

#### **Poster Removal**

Posters can be removed from 3:45-4:00 PM after Saturday's Awards Ceremony.

# **Poster Judging/Interview Process**

The Viewing Process (15 minutes)

- All students in a heat enter together (8-10 projects)
- Students and judges participate in an informal gallery walk & use provided post it notes to leave affirmations on the other Posters in their heat.
- No formal presentations or introductions.

The Interview Process (30 minutes)

- Once interviews begin, students stand by their projects and judges will come by to discuss their entry (no longer than 3-5 minutes)
- Judges will ask open-ended questions (see below) with the intent to engage the student(s) in conversation about their entry.
- Once interview is completed, students exit the room.

The Evaluation Process

- Students are only required to annotate 5 sources.
- Students who annotate more do not receive an advantage.
- The interview is not scored.

# Judges choose their questions from the list below.

- How did you choose your topic?
- How did you research your topic?
- How does your topic connect to this year's theme?
- How did you create your project?
- What did you learn that surprised you?
- What source was the most helpful?
- What would you like to know more about?

Be Sure to Bring		
Your Poster		
Four copies of your title page, process		
paper, and bibliography		
☐ stapled (no other covers or bindings)		
☐ printed before coming to state		



# **Entry Information – Podcast**

**Elementary Division** 

**Location: See Interview Schedule** 

**Upon Arrival:** Student check-in is on the first floor of the Student Union in the Redwood Room.

**Prior to the Contest:** You MUST <u>upload a pdf</u> of your title page, process paper, and annotated bibliography by April 17th. You will receive an email with instructions on how to upload the PDF.

## Options for playing your Podcast At NHD-CA:

- Submit a Web-Based Sharable Link: Students can upload their Podcast to a private channel on a web-based service, like You Tube, or save it to a Cloud-based storage service like Google Drive and provide this link by April 17th.
  - Link share settings must be set to "Viewable by anyone with the link".
  - You will receive an email with instructions on how to provide your project link to NHD-CA.
- **Bring Your Own Device:** Bring a laptop or tablet and play your Podcast directly from the device.
  - An audio system with an HDMI port will be available. Students are responsible for any additional adapters they may need to connect their own device.
- MP3 or MP4 USB Flash Drive: From your Podcast software, save or export your project as a MP3 or MP4 Audio File. These file types are playable on a wide variety of computers.

**Available Equipment:** Each room will be equiped with the following:

- Audio system with HDMI port adapters.
- Computer with USB port and wireless internet connection.

**Public Viewing of Podcasts:** Guests are welcome to be in the Judging room during the podcast festival.

# **Elementary Podcast Festival Judging Process:**

All students in a heat enter together (8-10 projects)

Students will play their podcast for the judges and audience.

- You will click on the link you uploaded to NHD-CA or pluging in your flash drive or laptop and play it from your device.
- Judges will help you if needed.

You will listen to all of the podcasts in your heat.

 Use the provided post-it notes to write what you liked about each podcast.

Finally, you will talk to the judges

 Once you have talked with the judges you may leave the room.

# When judges talk with you, they will choose their questions from the list below.

- How did you choose your topic?
- How did you research your topic?
- How does your topic connect to this year's theme?
- How did you create your project?
- What did you learn that surprised you?
- What source was the most helpful?
- What would you like to know more about?

- ☐ Your Podcast if you did not share it by April 17th.
- ☐ A backup of your Podcast in another format (flash drive, etc.).
- ☐ Technology, if you did not upload



# **Entry Information – Podcast**

**Location: See Interview Schedule** 

**Upon Arrival:** Student check-in is on the first floor of the Student Union in the Redwood Room.

**Prior to the Contest:** You MUST <u>upload a pdf</u> of your title page, process paper, and annotated bibliography by April 17th. You will receive an email with instructions on how to upload the PDF.

## **Options for playing your Podcast At NHD-CA:**

- Submit a Web-Based Sharable Link: Students can upload their Podcast to a private channel on a web-based service, like You Tube, or save it to a Cloud-based storage service like Google Drive and provide this link by April 17th.
  - Link share settings must be set to "Viewable by anyone with the link".
  - You will receive an email with instructions on how to provide your project link to NHD-CA.
- **Bring Your Own Device:** Bring a laptop or tablet and play your Podcast directly from the device.
  - An audio system with an HDMI port will be available. Students are responsible for any additional adapters they may need to connect their own device.
- MP3 or MP4 USB Flash Drive: From your Podcast software, save or export your project as a MP3 or MP4 Audio File. These file types are playable on a wide variety of computers.

**Available Equipment:** Each room will be equiped with the following:

- Audio system with HDMI port adapters.
- Computer with USB port and wireless internet connection.

## **Testing Your Equipment or Uploaded Link:**

You may test your equipment or link in your scheduled interview room between 8:00 - 9:00 AM before interviews begin. It is the STUDENT'S RESPONSIBILITY to make sure that they have a presentation format that works with the available equipment (or their own equipment) and are ready at their scheduled juding time.

**Set-Up:** Podcast students should use their five-minute set-up time to make sure that all equipment is in working order and that sound levels are correct.

**Public Viewing of Podcasts:** Both First- and Final-Round Podcast judging rooms are open to the public. Audience members should silence cell phones and only enter or exit a room between presentations.

**Final-Round Judging**: After the First-Round of judging is complete, judges will select their top three entries to move on to Final-Rounds of competition.

If selected for the Final-Round:

- Students who uploaded their Podcast prior to the contest do not need to be present.
- Students who did not upload, will either need to be present or arrange for a teacher or trusted friend to play the Podcast in the final round.
- Remember, if your Podcast advances from final room 2 or 3 to room 1, the room 1 judges will need access to the Podcast if you did not upload it. (See Final Round Judging Page 19).

- ☐ Your Podcast if you did not share it by April 17th.
- ☐ A backup of your Podcast in another format (flash drive, etc.).
- ☐ Technology, if you did not upload
  - ☐ If bringing your own device, you will need to provide the device and any necessary adapters.



# **Entry Information – Performance**

**Location: Union, See Interview Schedule** 

**Upon Arrival:** Student check-in is on the first floor of the Student Union in the Redwood Room.

**Prior to the Contest:** You MUST <u>upload a pdf</u> of your title page, process paper, and annotated bibliography by April 17th. You will receive an email with instructions on how to upload the PDF.

## What to Bring:

- Props & costumes for your Performance.
- Do not assume that props or backdrops will be available in Performance judging rooms.
- Chairs and/or tables may be available, but students should bring their own if they are needed for the Performance.

**Prop Shipping:** You can ship items to the NHD-CA contest that cannot travel with you. Items must arrive at NHD-CA between April 8th and April 12th. For more information go to: <a href="https://form.jotform.com/230845706584059">https://form.jotform.com/230845706584059</a>

**Prop Drop Off:** Students may drop off props by pulling up in front of the Union. See page 9 for instructions & Location.

**Prop Storage:** A prop storage room will be available in the Union.

- Do not leave valuables in this area. It will not be supervised by History Day staff.
- Please keep your props organized and out of the hallways. You may have to move your props to a different building for your Performance.
- All props must be removed by 12:00 pm on Sunday, April 21st or they will be disposed of by staff.

**Set-Up:** Students will have five minutes to set up their own props prior to the Performance and five minutes to remove items following the interview at the conclusion of the Performance. You must be able to set up the props for your Performance without the help of others.

**Public Viewing of Performance:** Both First- and Final-Round Performance judging rooms are open to the public. Audience members should silence cell phones and only enter or exit a room between presentations.

**Final-Round Judging**: After the First-Round of judging is complete, judges will select their top three entries to move on to Final-Rounds of competition.

- If selected for the Final-Round you must be present to perform for the judges.
- Note: Students will not be interviewed in the final round.
- Remember, if your Performance advances from final room 2 or 3 to room 1, the room 1 judges will need you to perform again in room 1. (See Final Round Judging Page 19).

- ☐ An extra copy of your script (not for judges, only for your reference)
- ☐ Props, if needed
  - ☐ Rooms will likely have chairs, but do not count on any specific props to be available.
  - ☐ Costumes, make-up, or hair supplies
  - ☐ Technology, if needed. Rooms will not have computers, projectors or extension cords.
- ☐ Emergency supplies
  - ☐ Consider double-sided tape, glue stick, rubber bands, or safety pins.
  - ☐ Garbage bag to cover props in case of rain.



# **Entry Information – Website**

**Location: See Interview Schedule** 

#### **Prior to the Contest:**

- Word Count: Students should include the number of student- composed words in their Website and the number of words in their process paper on the home page of their Website.
- Website Editor Lockout: Judges will review Websites in advance of the contest. Website students will be LOCKED OUT of editing their site at 8:59 PM on April 7th.

**Upon Arrival:** Student check-in is on the first floor of the Student Union in the Redwood Room.

## What to Bring:

Students do not need to bring copies of their process papers or bibliographies for the judges. These materials MUST be included on the Website.

## **Interviews & Project Viewing:**

- Website students will be interviewed by a panel of judges at State History Day.
- Judges will have already reviewed the projects in advance of the contest.
- Interviews are not open to the public.
- Students will not present their Website or walk judges through each page.

**Final-Round Judging**: After the First-Round of judging is complete, judges will select their top three entries to move on to Final-Rounds of competition. Students are <u>not present</u> for the final round of Website judging.

# **You May Want to Bring**

☐ A printed copy of your bibliography for your reference.

# **Entry Information – Historical Paper**

**Location: See Interview Schedule** 

#### **Prior to the Contest:**

Word Count: Students should include the number of words in their Paper on the cover page.
 Remember: All words in the text of the paper count towards the word limit, both student-composed and quoted words.

**Upon Arrival:** Student check-in is on the first floor of the Student Union in the Redwood Room.

## What to Bring:

Paper judges have read Papers in advance of the contest. Students may bring a copy of their Paper with them for personal reference.

**Interviews:** Historical Paper State Finalists will be interviewed by a panel of judges at State History

Day. Judges will have already reviewed the Papers in advance of the contest. Interviews are not open to the public.

**Viewing Papers**: All finalist Papers will be on display in the Exhibit Hall during public viewing at the event.

**Final-Round Judging**: There is no final round for Historical Papers. Winners will be selected from the 12 Junior and 12 Senior papers.

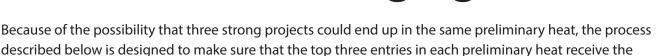
# **You May Want to Bring**

☐ A copy of your paper and annotated bibliography for your reference.





# Final Round Judging



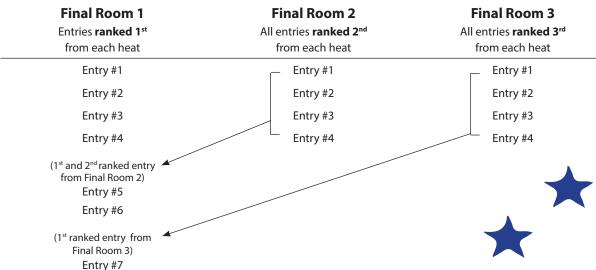
At the NHD-CA state contest, all categories (except Elementary Division projects\*) will advance 3 projects from each heat to the final round.

## Preliminary judging categories with:

opportunity to be reviewed in the final judging process.

- 3 or fewer heats will advance to the traditional system of finals (top 3 from each heat to one room with 3 judges)
- 4 or more heats will advance all first, second, and third ranked projects. These projects will be placed in separate rooms. Entries ranked 2<sup>nd</sup> and 3<sup>rd</sup> will run off for spots in the Primary Room. The top two projects from the second place room and the top project from the third place room will advance to the Primary Room and compete for a chance to attend nationals.

# **Finals Round Judging Model** 4 Heats



Participation in a final room 2 or 3 run-off does not affect the judging in the primary room. Many entries from rooms 2 or 3 have been named California Champions.

## **Performance Category**

Students in the Performance category must be present for the final round. If there is a run off in this category, students whose projects advance from the alternate rooms to the primary room will have to present again. This means that three Performances may have the chance to be presented twice in the final round (once in the Final Room 2 or 3 and then again in Final Room 1). The judges who make this decision will announce the entries that are moving on to the Final Room 1 shorty after the final presentation in the Final Room 2 or 3.. Students should stay nearby to make sure that they do not miss this announcement.

<sup>\*</sup> Posters & Elementary Podcasts will have a winner and a runner up for each heat.





# **★** Frequently Asked Questions



## Do teachers have to register for the contest?

Yes. Teachers with students advancing to the state competition must register for NHD-CA. There is a \$30 registration fee for teachers attending the contest. Registration information can be found at: https://www.nhdca.org/nhd-ca-state-finals/

# Do parent/guardians have to register for the contest?

Yes, parent/guardian registration is incorporated into the student registration.

## What if someone else is paying for me?

If your school or another agency (district, county, PTA, etc.) is covering your \$105 registration fee, you will need to enter the name of the agency when prompted. This must be done before the March 20th deadline or you/the agency will be charged a \$25 late fee.

# Can a school or other agency use a credit card to pay for all of the students they are paying for?

Yes. To do this you need to contact Jennifer Morones to set up the payment by emailing her at nhdca@scoe.net

# Do all students in a group have to be present at NHD-CA?

No. However, all members of a group must register and pay for the competition even if they can't attend. NOTE FOR GROUP PERFORMANCES: groups may rewrite the script, but MAY NOT add or replace group members.

# Do I have to be at the NHD-CA competition for the whole time?

You must be present for your interview. For finals round judging, please check your category specific instructions page in the contest guide.

# Can I pick what day my interview will be on?

No, all Junior Division student interviews will be on Friday. All Elementary and Senior Division interviews will be on Saturday.

## What if I have a scheduling conflict?

Once registration closes, you will be emailed information on how to request a time frame for your interview. We can't guarantee your time but will do our best.

# Do students have to bring physical Exhibits & **Posters?**

Yes, all Posters and Exhibits must be physical. No virtual submission will be allowed.

# Can students change the title of their project or a misspelled name?

Yes, you will be emailed information on how to do this once registration closes.

## Will I have to pay for parking?

No, the university will have designated lots where you can park for free without a permit. This information will be emailed to you.

# Can a parent, chaperone, or teacher check in for students?

No, all students must pick up their own registration packet at check-in.

# When can students set up Exhibits & Posters? See the Entry Information page for your category.

When can Exhibits & Posters be removed? See the Entry Information page for your category.

#### How many students will be at state?

We're expecting 1,600 students and about 850 entries.

#### Who are the judges?

History Day judges are volunteers. They come from a variety of professional backgrounds. They love history and working with young people.

#### What should I wear?

There is no dress code. Wear clothing that makes you feel confident. Only Performance students may wear costumes.



#### Where can I eat?

There will be concessions available inside the Union. There will also be food trucks available.

## How much money should I bring?

Bring money for food and other expences while you are there. The merchandice store will be open and you can purchase NHD-CA grizzly bears, sweatshirts, t-shirts, mugs, and buttons.

# What should I do when I'm done being judged?

Students should bring games, music, or homework to the contest. You may also watch Documentaries, Podcasts and Performances to support your friends being judged! You may also leave and come back later if you choose.

## What if I need help with technology?

Limited tech support will be available near
 Documentary & Podcast rooms during judging.

#### Is there Wifi on campus?

**Wireless Internet Access:** Select the open guest wireless network.

#### Why isn't the Exhibit hall open all the time?

Judges and students have told us that it is hard to look at Exhibits and talk with judges while the room is full of excited people. We are limiting access to Exhibit areas to help keep distractions to a minimum and improve judging.

# What should I do/bring for Documentary, Podcast or Website technology?

Please look at the category-specific instructions so you can bring all necessary equipment to State.

#### Will Final-Round schedules be posted online?

Finalists will be announced at Sac State and also posted on the NHD-CA app.

## What happens if I am a finalist?

See the Entry Information page for your category.

## Do I need to be at the Awards Ceremony?

No. However, we encourage everyone to attend. If you are declared a California champion, we will notify you. We will host a zoom champions' meeting on Thursday, April 25th at 7:00 PM and provide a recording for those who can't be there.

#### Where do I go to get my entry number?


Entry numbers will be listed in the Interview Schedule that will be posted online at <a href="https://www.nhdca.org/statecontest">https://www.nhdca.org/statecontest</a> on April 11<sup>th</sup>.

## How and when do I get my score sheets?

Score sheets will be available to download once they have been reviewed. You will be sent information on how to download them after the contest.

# Can parents and other participants watch an interview?

- Documentary, Podcast & Performance rooms <u>are</u> open to the public (space permitting). Please only enter rooms in between scheduled interviews. Phones must be on silent.
- **Historical Paper & Website** rooms are <u>not</u> open to the pubic.
- Exhibit & Poster rooms are <u>not</u> open to the public. However, the Exhibit/Poster rooms will be open at designated times for students to share their projects and for contest spectators to enjoy the many amazing projects developed by California students. See Contest Schedule for public viewing dates & times.



# NHD-California

